

PCD tools



UM DANDIA™ tooling solutions for the automotive industry



Kyocera Unimerco Tooling

YOUR INNOVATIVE PARTNER

We are specialised in the manufacture of high performance PCD tooling, designed according to customer requirements.

The benefits of working together with us are:

Increased productivity

Tool designs are optimised according to the actual application, which enables you to operate the tools at higher RPM's and feed rates. Increased cutting parameters provide a shorter cycle time, less down-time and thereby a greatly increased productivity.

Increased product quality

The unique guide pad system and the very narrow tolerances of the tools cause less vibrations and thereby less friction. Reduced friction yields a longer tool life, better roundness, more accurate coaxiality and a second-to-none surface quality of holes.

Ready-to-use tools

We offer a design concept for the PCD tooling solution that our sales engineers review. We are able to make in-house tests. The result will be documented in a report for you. Thereby we secure that our tools are delivered "ready-to-use".

Professional technical back-up

Our highly qualified tooling technicians are working in close cooperation with our customers. We are ready to provide advice not only on the cutting tools but the complete machine environment. In other words, we care about the tool performance until you get the expected output.

Not only regrinding but RE•NEW™

We regrind the tools with the same concern that we use to manufacture new tools. Original tool geometries are also secured in our RE•NEW process.

100% repeatability

Due to a unique internally developed normsystem and a very advanced drawing database, we are able to continuously deliver cutting tools with the exact same geometries throughout all future deliveries.










UM DANDIA™ tools

TOP QUALITY PCD MATERIAL









All UM DANDIA™ PCD tools are tipped with high quality PCD material.

PCD can be used in all types of non-ferrous materials such as aluminium, zinc, lead, magnesium, brass, bronze, copper, graphite, green carbide, rubber, plastic, fibreglass etc.

UM DANDIA[™] PCD tools have also proven very successful in machining powdered metal.

Lower total cost

Choosing a PCD tool solution is very often the best way to reduce the cost per produced part. PCD tools offer a number of advantages (longer tool life, higher workpiece quality, better process reliability and reduced rejection), which overall give lower machining costs and thus the lowest unit price.

Choosing the optimum tool solution

All our tools are developed and manufactured utilising the latest technology. The aim of the tool solution is always to improve the machining situation by increasing productivity, improving surface quality and roundness, prolong tool life etc. Often highly advanced combination tools can reduce the number of tools needed, thus improving production unit costs considerably.

PCD drills

PKD HELI-DRILL



PCD STEP DRILL



FEATURES

The unique UM DANDIA™ sandwich drill point combined with helical guide pads and flute.

The drill is designed as a one-shot solution and the point geometry can be designed to enter in machined surfaces as well as pre-casted bores. Internal coolant channel design for improved chip evacuation.

FEATURES

Step drill with the unique point geometry called "Twin Point". Drills in full material with interrupted cuts. Specially designed internal coolant channels ensure optimum chipflow.

BENEFIT

A high performance one-shot solution, reduced overall cycle time, less tool changes, fewer tools in operation. Maintaining IT9 tolerances up to $10\,\mathrm{x}$ d.

BENEFIT

Lowest possible machining time due to one shot process. Very good tool life and process reliability.

> CUTTING DATA EXAMPLE

n = 10000 RPM, fn = 0.4-0.5 mm/rev.

> CUTTING DATA EXAMPLE

n = 6000 RPM, fn = 0.35 mm/rev.

PCD reamers

PCD HELI-REAMER



CFS DRILLING TOOL



FEATURES

A newly developed reamer design with a unique helical guidepad system, designed for high precision reaming applications. May be used for both wet and MQL machining, operates within extreme roundness, straightness, Ra and Rz values. Furthermore CP and CPK values from 3.16 to as high as 6.7 have been reached.

FEATURES

Advanced drilling tool which, due to its special construction, ensures effective chip evacuation.

BENEFIT

Reduced overall cycle time due to fast cutting parameters and several steps built into "one" tool, extended tool life, less scrapped parts, high consistent part quality, fewer tools necessary.

BENEFIT

Reduction of chip contamination of the machined workpiece and saving of cleaning processes.

CUTTING DATA EXAMPLE

n = 12000 RPM, fn = 0.35-0.50 mm/rev.

> CUTTING DATA EXAMPLE

n = 2400 RPM, fn = 0.2-0.3 mm/rev.

PCD reamers

PCD STEP REAMER



PCD STEP REAMER



FEATURES

Multi-diameter tool allowing for excellent hole size and concentricity between diameters.

FEATURES

Special design for injection bore. The fluting and coolant geometry layout is specifically designed for this application. The tool enables high precision cutting with extreme fast cutting parameters (in several cases double-up in comparison to the "normal" market features).

BENEFIT

Unique guidepad geometry allows for excellent roundness and straightness, even in an interrupted cut condition.

> BENEFIT

Extreme cutting parameters shorten cycle time thus reducing overall costs. Also, the long tool life that comes from UM DANDIA PCD tooling coupled with the possibility of RE•NEW® further reduces the total tooling costs.

CUTTING DATA EXAMPLE

n = 6000-10000 RPM, fn = 0.25-0.40 mm/rev.

> CUTTING DATA EXAMPLE

n = 10000 RPM, fn = 0.3 mm/rev.

PCD STEP REAMER



PCD STEP/PROFILE REAMER



FEATURES

Monoblock reamer with uneven number of inserts allowing for excellent hole size and surface quality. The integrated spindle adapter and multiple step diameters ensure good concentricity between diameters. Internal coolant channel design for improved chip evacuation.

> BENEFIT

Reduced overall costs, due to reduction in cycle time provided by the very high cutting parameters. The very long tool life means that fewer tools are needed – also due to the possibility to RE•NEW® the tools.

CUTTING DATA EXAMPLE

n = 5000-7000 RPM, fn = 0.3-0.5 mm/.

FEATURES

Combining reamer and profile geometry on the PCD inserts, this multi-purpose PCD tool is able to cut three different difficult features in one PCD tool.

Fluting and cutting geometries developed specifically for this application.

BENEFIT

This combination reamer enables reduced overall cycle time due to fewer operations and increased cutting parameters.

> CUTTING DATA EXAMPLE

n = 8000-15000 RPM, fn = 0.3-0.5 mm/rev.

PCD combination tools

PCD STEP REAMER/MILL



PCD STEP DRILL/REAMER



FEATURES

A specially designed PCD insert and flute geometry combining several operations in one tool. Insures a vibration free finishing of all valve bore diameters in one pass, creates different surface roughness values within a specified range and a T-groove geometry.

FEATURES

A special 2-fluted tool design for the shrink fit holder system. First step is drilling in solid material whereas the remaining steps are reaming pre-casted material. Internal coolant channel design for improved chip evacuation.

BENEFIT

Reduced overall cycle time with the multi tasking tool design due to reduction of tool changes and number of tools necessary.

BENEFIT

One-shot solution, reduced overall cycle time, less tool changes, fewer tools in operation.

CUTTING DATA EXAMPLE

n = 3000 RPM, fn = 0.2-0.3 mm/rev.

> CUTTING DATA EXAMPLE

n = 6500 RPM, fn = 0.3-0.4 mm/rev.

PCD REIMER/COUNTERSTINK TOOL



OUT-BORE PCD REAMER, ADJUSTABLE



FEATURES

Special PCD tool design in the flute opening, coolant placement and guidepad geometry. This tool is available in either a combination tool, with solid carbide tool body for the PCD reamer and steel body for the PCD bushing, or in a one piece construction.

FEATURES

Single flute, out-bore, multi diameter PCD tool. The different diameters can be adjusted separately fast and easy due to the unique UM DANDIA $^{\text{TM}}$ design. The tool holder / spindle adapter allows for customised design.

BENEFIT

High cutting parameters yield reduced overall costs due to reduction in cycle time. Furthermore, less number of total tools are required because of the long tool life coupled with our RW•NEW process.

BENEFIT

Very accurate hole quality and production reliability. Extremely easy to run in and reduced overall cycle time due to the separate diameter adjustability.

CUTTING DATA EXAMPLE

n = 8000 - 15000 RPM, fn = 0.25 - 08 mm/rev.

CUTTING DATA EXAMPLE

n = 2000 - 4000 RPM, fn = 0.1-0.2 mm/rev.

PCD combination tools

PCD OUT-BORE TOOL



PCD OUT-BORE TOOL



FEATURES

Single flute, out-bore, multi diameter PCD tool. The design towards the PCD cutting edges enables the tool to operate both the front and rear end of the work piece in one set-up. The out-bore reamer is exchangeable and adjustable.

FEATURES

Single flute, out-bore, multi diameter PCD tool. Special design with specific flute geometry for improved chip evacuation. The design towards the PCD cutting edges enables the tool to operate both the front and rear end of the work piece in one set-up.

BENEFIT

Reduced overall cycle time with the multi tasking tool design due to reduction of tool changes and number of tools necessary. Better hole quality on the component machined.

BENEFIT

Reduced overall cycle time with the multi tasking tool design due to reduction of tool changes and number of tools necessary. Better hole quality on the component machined.


CUTTING DATA EXAMPLE

n = 3000 RPM, fn = 0.15 mm/rev.

CUTTING DATA EXAMPLE

n = 3000 RPM, fn = 0.15 mm/rev.

PCD PROFILE TOOL



PCD HOLLOW REAMER



FEATURES

A uniquely designed PCD profile tool for machining parts in soft aluminium, AlSi1CuMg3.

Cutting edge geometry developed to cut dry without lubrication and using only air to cool the process.

BENEFIT

High production reliability and productivity.

CUTTING DATA EXAMPLE

n = 8000 RPM, fn = 0.38 mm/rev.

FEATURES

A specially designed PCD hollow reamer with adjustable and replaceable cartridges. These PCD cartridges can be customized according to application and part requirements. E.g. to create different surface roughness values within a specified range.

The tool can ream ID inner diameter and ad outer diameter as well ad OD in the same pass.

BENEFIT

Reduced overall cycle time with the multi tasking tool design due to reduction of tool changes and number of tools necessary.

CUTTING DATA EXAMPLE

n = 4000 RPM, fn = 0.2-0.3 mm/rev.

PCD mills

PCD END MILL



PCD MULTI-MILL



FEATURES

Standardized UM DANDIA™ PCD mill. Internal coolant channel and solid carbide tool body ensures optimal performance and tool life.

The PCD insert geometry is designed to minimize cutting forces and create a good surface quality with a high stock removal rate.

FEATURES

A special designed milling cutter with coolant outlets for each PCD insert allowing for both face and side milling at very high cutting parameters.

BENEFIT

Reduced overall costs, due to reduction in cycle time provided by the extreme cutting parameters. The very long tool life means decreased purchase of new tools and the possibility of RE-NEW® of the tools.

BENEFIT

Reduced overall cycle time due to fast cutting parameters and a very long tool life, furthermore this design may be used for both rough and finish milling.

CUTTING DATA EXAMPLE

Finishing: n = 15000-25000 RPM, fn = 0.1-0.3 mm/rev. Roughing: n = 12000-25000 RPM, fn = 0.2-0.5 mm/rev.

> CUTTING DATA EXAMPLE

n = 15000-18000 RPM, fn = 0.2-0.3 mm/rev.

PCD BALL NOSE CUTTER



PCD BALL NOSE CUTTER



FEATURES

Standardized UM DANDIA™ ball nose PCD mill. Internal coolant channel and solid carbide tool body ensures optimal performance and tool life.

The PCD insert geometry is designed to minimize cutting forces and create a good surface quality with a high stock removal rate.

FEATURES

Customised UM DANDIA™ ball nose PCD mill with integrated spindle adapter. Cutting profile is divided into serveral tips. Internal coolant channels.

BENEFIT

Reduced overall costs, due to reduction in cycle time provided by the extreme cutting parameters. The very long tool life means decreased purchase of new tools and the possibility of RE•NEW® of the tools.

BENEFIT

Internal coolant channel and divided insert design ensure optimal performance and minimise the cutting forces.

CUTTING DATA EXAMPLE

Fertigung: n = 15000 RPM, fn = 0.1-0.2 mm/rev.

Schruppfräsen: n = 12000-15000 RPM,

fn = 0.15-0.30 mm/rev.

CUTTING DATA EXAMPLE

Fertigung: n= 10000-15000 RPM,

fn = 0.5-0.8 mm/rev.

PCD mills

PCD SHELL END MILL/FACE MILL



> FEATURES

Fixed pocket milling cutter capable of face milling face and side milling low or high-silicon aluminium components. Tool body can be extended or reduced in length depending on reach or possible interference. Diameter can be increased or decreased based on radius requirements or hard to reach features.

A high number of tips can be applied compared to traditional cutters with indexable inserts


BENEFIT

Excellent surface finish and cycle times. PCD's can be shimmed outward several times for inexpensive RE•NEW®.

CUTTING DATA EXAMPLE

n=10000--15000 RPM, fn = 0.2-2.0 mm/rev. depending on number of tips

PCD MILLING CUTTER



FEATURES

Multi-feature milling tool produces many intricate features in one milling pass using either through-tool coolant or MQL.

BENEFIT

Reduced overall cycle time with the multi tasking tool design due to reduction of tool changes and number of tools necessary.

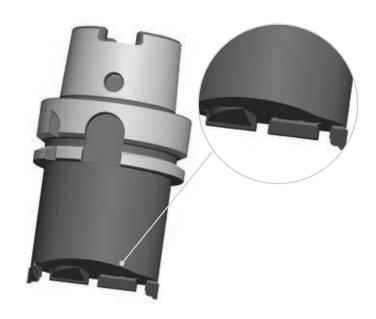
CUTTING DATA EXAMPLE

n = 15000 RPM, fn = 0.5 mm/rev.

PCD MILLING CUTTER



PCD MILLING CUTTER



FEATURES

Inserts divided to have optimum cutting geometry on the entire profile. Shear and axial angle technology combined with a unique transition between the inserts ensure superior surface quality on the work piece and overall profile tolerances within $\pm\,0,01$.

FEATURES

A uniquely designed PCD profile milling tool for machining part in soft aluminum, AlSi1CuMg3.

Cutting edge geometry developed to cut dry without lubrication and using only air to cool the process.

BENEFIT

Machining complex geometry in one pass maintaining very fine profile tolerances.

Reducing overall cycle time. Reduction of tool changes and number of tools necessary.

BENEFIT

High production reliability and productivity.

CUTTING DATA EXAMPLE

n = 10000 RPM fn = 0.2 mm/rev.

> CUTTING DATA EXAMPLE

n = 8000 RPM, fn = 0.4 mm/rev.

Industrial tooling solutions

Kyocera Unimerco is a global manufacturer and distributor, providing standard and customized cutting tool solutions as well as know-how and optimization guidance for the manufacturing industry.

The company was founded in 1964 and has since expanded into 17 countries, with more than 700 employees in 14 companies. Today the company is part of the Japan-based Kyocera Corporation.

In 1998 the Lichfield technology centre was established. It is focused on effective standard and customized tooling solutions for the industrial market.





www.kyocera-unimerco.co.uk